
# Q1 - What format of counseling appointment did you participate in today?



Field	Choice Count
In-Person (On Campus)	40.00% 150
Over the phone (Receive a phone call from a counselor)	39.73% 149
Video (using Zoom)	20.27% 76
Total	375

# Q2 - Was today's [QID1-ChoiceGroup-SelectedChoices] appointment the format you wanted?

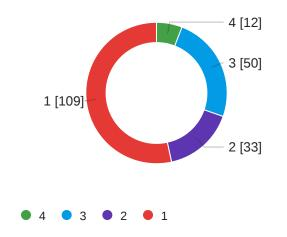


Field	Choice Count
Yes	82% 292
No	5% 19
I had no preference	13% 46
Total	357

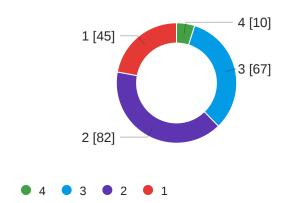
## Q4 - In scheduling your next counseling appointment, please rank your choice of...

Field		1		2		3		4
In-person (On Campus)	53.43%	109	16.18%	33	24.51%	50	5.88%	12
Phone (Receive a phone call from counselor)	22.06%	45	40.20%	82	32.84%	67	4.90%	10
Video (using Zoom)	19.12%	39	41.18%	84	32.84%	67	6.86%	14
I don't care how I meet with a counselor	5.39%	11	2.45%	5	9.80%	20	82.35%	168
Total		204		204		204		204

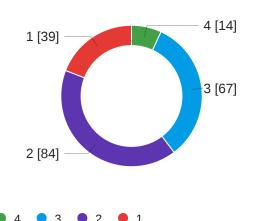
### Q4\_1 - In-person (On Campus)



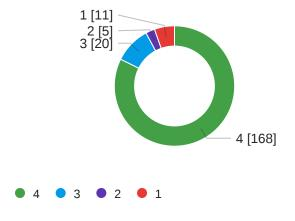
Q4\_2 - Phone (Receive a phone call from counselor)



Q4\_3 - Video (using Zoom)



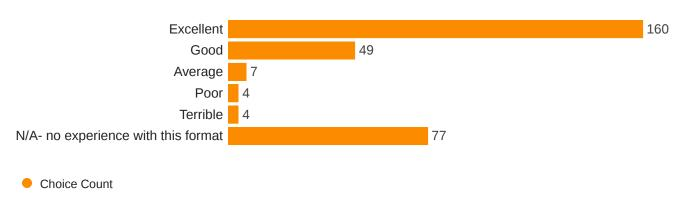
Q4\_4 - I don't care how I meet with a counselor



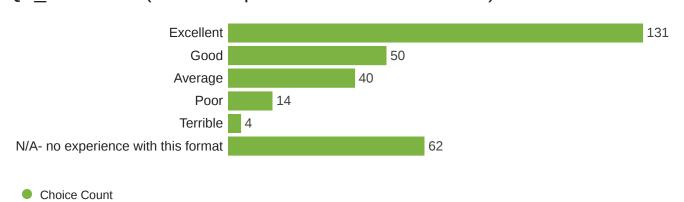
## Q5 - Thinking about your most recent counseling appointments, rank how effective...

Field	Excellent	Good	Average	Poor	Terrible	N/A- no experience with this format	Total
In-person (On Campus)	53.16% <b>160</b>	16.28% 49	2.33%	1.33%	1.33%	25.58% 77	301
Phone (receive a phone call from counselor)	43.52% 131	16.61% <b>50</b>	13.29% 40	4.65% 14	1.33%	20.60% 62	301
Video (using Zoom)	36.61% <b>108</b>	13.90% <b>41</b>	6.10% 18	1.69%	0.68%	41.02% 121	295

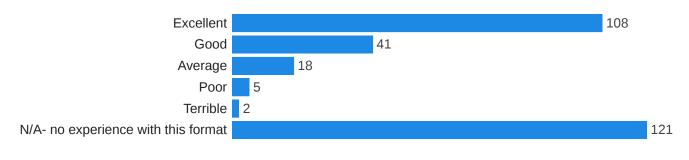
#### Q5\_1 - In-person (On Campus)



#### Q5\_2 - Phone (receive a phone call from counselor)



### Q5\_3 - Video (using Zoom)



Choice Count